


VINYL PLANKS & TILES COLLECTION 2025



# FLOORS FOR REAL LIFE

At Pergo we build strikingly beautiful, extremely hard-wearing floors. No shortcuts, no compromises, just the best in Scandinavian function, design and engineering. We invented laminate flooring and in fact, we've been innovating floors that have gone from strength to strength since the 1970's. Floors that are easy to install and maintain. And with one of the widest ranges around in wood, vinyl and laminate, you're sure to find the perfect one for you.

THE FAMIL HOW

Come in and look around.

GLOMMA V4431-40180 NATURAL EIFEL OAK Cover: VORMA V4524-40285 LIGHT NORWEGIAN OAK



### 04

WHY PERGO VINYL FLOORS The combination of Scandinavian minimalism with maximal choice. Vinyl floors are soft, silent, waterproof, durable - and look just like the real thing. Just quieter.

## 08

FLOORS FOR A LIFETIME Our floors are crafted to endure – from the moment they're installed into your home, for a lifetime.

## 10

OUR COLLECTIONS Tough, hard-wearing floors especially designed for installation on uneven surfaces and water resistant with AquaSafe.

## 32

ACCESSORIES

It is the little things that make big things happen. Complete the look with Pergo accessories of your choice.



VORMA V4524-40286 BEIGE CENTURY OAK

## WHY PERGO VINYL FLOORS?

Our vinyl floors are the combination of Scandinavian minimalism with maximal choice. From soothing beige to calming greys, from cool tiles to warm oak, there's a Pergo vinyl floor to match your style – and all your needs.

Soft, silent and beautiful to walk on, yet ultra-strong, resistant and water resistant. Pergo vinyl floors make sure your hallway and other hard-wear areas look bright and welcoming. What's more, they're ortho phtalate-free, so you can safely leave the kids playing on the floor while you relax.

Whether you're into DIY or use a professional company, installing your vinyl floor is easy. You can even install our Rigid vinyl floors on uneven surfaces, and some even have underlay attached already. Now that's smart – and simple.



**SOFT & SILENT** It feels warm, soft, and silent to walk on yet the floor is ultra-strong and has excellent resistance to wear and impact.



WATER RESISTANT The floor has a worry-free watertight\* surface and offers high resistance to stains, making it a delight to clean.



NATURAL LOOK & FEEL Extraordinary natural designs and a tactile, matte surface. The floor will keep its fresh appearance thanks to our new superior top layer.



EASY TO INSTALL

Fast, easy installation with Uniclic® or Unizip® click system, even on slightly uneven surfaces.\*\* All Pad Pro floors have an integrated underlay, which makes installation even faster and easier.



#### ACCESSORIES FOR A PERFECT RESULT

Everything you need from installation to the finished result and after care. Tools, colour matched skirtings and profiles, efficient maintenance products and more.



LIFETIME WARRANTY All Pergo vinyl floors have lifetime warranty\*\*\*, so that you can enjoy your floors without worry.

\* Tested according to ISO 4760 (no leakage) and is not following EN13553 standards designed for welded resilient floor coverings.

<sup>\*\*</sup> For requirements, please advise floor installation instructions on website: pergo.com.

<sup>\*\*\*</sup> For full warranty go to pergo.com.



## AQUASAFE: BECAUSE LIFE'S TOO SHORT TO WORRY ABOUT WATER

All Pergo Rigid vinyl floors have AquaSafe, our in-house developed technology that creates a sealed, watertight<sup>\*</sup> surface all the way down into the bevels, preventing water from penetrating the floor. It simply stands on the surface and you can easily wipe it away.

\* Tested according to ISO 4760 (no leakage) and is not following EN13553 standards designed for welded resilient floor coverings.

the marine




## NEW PAD PRO: THE FASTER, EASIER WAY TO INSTALL YOUR FLOOR

Most of our Rigid click floors come with the underlay pre-attached, to make installing floors smarter, speedier and easier.

Specially designed for professional installers in multi housing projects, and enthusiasts who want to install more square metres in a day. Another advantage with the Pad Pro is that it gives great sound reduction to neighbouring rooms. Creating added comfort in your home. Walking sound reduction Impact sound reduction ••••

To compare sound reduction qualities of our different installation options with underlay, go to page 34.





## PREPARE FOR A LIFELONG RELATIONSHIP

Pergo vinyl floors are ready to endure whatever you demand - wet days, messy dogs or just life in general. That is as sure as rainy Scandinavian summers and never-ending winters.

Another certainty is that if there is any way we can reduce our production impact, we're going to do it. For instance, we operate our own internal ecosystem, whereby we internally recycle 99% of our production waste, preventing it from being discarded or incinerated.

In addition, we've invested in a new production line with the capability to recycle old vinyl floors. In other words, we put our waste where our mouth is. Yet another great thing is that our vinyl floors are also highly durable, as we build them to last a lifetime. Ultimately relieving stress for both you and the environment. Very much a double positive.







#### MAKING NEW OUT OF THE OLD

We consider ourselves pioneers in the flooring industry. Eager to find the new 'thing' and the possibilities it brings for improved vinyl floor manufacturing. Oh boy, do we have exciting news! We have invested in a state-of-the-art production line capable of recycling old vinyl floors that can be transformed into new ones for your home. This groundbreaking initiative allows us to employ a circular methodology that significantly reduces the demand for finite resources. Creating a more responsible and resource-efficient production process.


#### LIFETIME WARRANTY\*

As if the incredible durability of a Pergo floor wouldn't be enough – each floor also comes with a lifetime warranty. Yes, that's quite amazing. We want you to rest assured that your Pergo floor will stand by you, no matter what life brings. While also reducing our environmental footprint, as the floor's lifespan extends way beyond the ordinary. Directly contributing to less consumption and waste and paving the way to a more sustainable future.




## VINYL PLANKS & TILES RIGID CLICK

Transform the feeling of your entire room. Make it wider, narrower, longer, darker or lighter depending on which size and colour you choose – the options are endless.





Herringbone vinyl planks in a modern generous size, for clicked installation, even on an irregular subfloor.



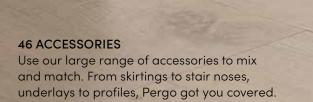
Classic sized vinyl planks for clicked installation, even on an irregular subfloor.

22 NAMSEN

**26 VISKAN** Rectangular vinyl tiles for clicked installation, even on an irregular subfloor.



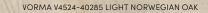
**18 GLOMMA** Medium sized vinyl planks for clicked installation, even on an irregular subfloor.





VORMA V4524-40217 DARK NORWEGIAN OAK





## VORMA - A HERRINGBONE DREAM FOR ANY ROOM

Reminiscent of fine manor houses and heritage buildings, our new Vorma herringbone rigid vinyl floors bring elegance and sense of luxury to any room. With a generous, contemporary plank size and available in a variety of different decors, you will be able to create a statement in any room of your home.

And thanks to the Aquasafe technique, Vorma is a great choice even in rooms where the risk of spills is high.



VORMA V4524-40173 BEIGE LIMESTONE





VORMA V4524-40215 BEIGE NORWEGIAN OAK



LIGHT NORWEGIAN OAK PAD PRO V4524-40285



BEIGE CENTURY OAK PAD PRO V4524-40286



BEIGE NORWEGIAN OAK PAD PRO V4524-40215



WARM NORWEGIAN OAK PAD PRO V4524-40284



DARK CENTURY OAK
PAD PRO V4524-40287



DARK NORWEGIAN OAK PAD PRO V4524-40217



BEIGE LIMESTONE PAD PRO V4524-40173



GREY LIMESTONE PAD PRO V4524-40172



COLOUR MATCHING ACCESSORIES SEE PAGE 32

## VORMA

PAD PRO 630 × 126 × 5+1 MM | 4-WAY BEVEL | HERRINGBONE

Vorma floors are very durable with a high resistance to stains and wear. Vorma has a watertight surface, which makes it a great choice even for your kitchen or bathroom. With the new Unizip® click system Vorma planks can easily be clicked together, without the difficulty of trying to keep track of right and left planks.

As our Vorma planks also come with the underlay already attached, installing your herringbone dream couldn't be easier.





#### WATERTIGHT SURFACE\*

Thanks to AquaSafe and with a superior protective top layer which gives good resistance to stains and wear, Glomma brings you that look of love that lasts.

\*tested according to ISO CD 4760 (no leakage) and is not following EN 13553 standards designed for welded resilient floor coverings.






GLOMMA V4431-40303 BROWNISH SWAMP OAK



## GLOMMA

The Glomma floor has natural look that brings true Scandinavian elegance to any room. With an extra strong core and a superior protective top-layer, Glomma flooring is durable and has a high resistance to stains and wear.

GLOMMA V4431-40182 BEIGE IRISH OAK



GLOMMA V4431-40177 WHITE SCOTTISH OAK



WHITE SWAMP OAK PAD PRO V4431-40301



WHITE SCOTTISH OAK PAD PRO V4431-40177



GREY EIFEL OAK PAD **PRO** V4431-40179



BEIGE IRISH OAK PAD PRO V4431-40182



NATURAL SWAMP OAK PAD **PRO** V4431-40302



NATURAL EIFEL OAK PAD PRO V4431-40180



PALE TEMPER OAK
PAD PRO V4431-40305



NATURAL IRISH OAK PAD PRO V4431-40183



WARM MOSS OAK PAD PRO V4431-40308



NATURAL TEMPER OAK PAD PRO V4431-40306



WARM SWAMP OAK **PAD PRO** V4431-40304



GREIGE IRISH OAK PAD PRO V4431-40184



BROWN EIFEL OAK PAD PRO V4431-40181



BROWNISH SWAMP OAK PAD PRO V4431-40303



DARK TEMPER OAK
PAD PRO V4431-40307



DARK EIFEL OAK PAD PRO V4431-40178

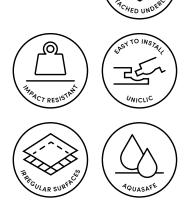


COLOUR MATCHING ACCESSORIES SEE PAGE 32

## GLOMMA

PAD PRO 1494 × 209 × 5 + 1 MM | 4-WAY BEVEL | MEDIUM PLANKS

Glomma is the choice that lets your house breathe. The planks have a well balanced size that will suit rooms of any size. Glomma has a watertight click, which makes it great for kitchens and other places with water spills. Glomma is also a perfect choice for renovations. It's easily installed even on uneven surfaces, like tile floors. Install it easily with the Uniclic<sup>®</sup> click system.





NAMSEN V4207-40226 LIGHT LAKELAND OAK

## NAMSEN

Namsen brings a contemporary take on classic oak style floors, creating a cool look with a natural feel. Play and pet proof, Namsen floors are very durable and have a high resistance to stains and wear.



WHITE NORWEGIAN OAK PAD PRO V4307-40310 PRO V4207-40310



PALE ARDECHE OAK PAD PRO V4307-40312



CHALKED NORWEGIAN OAK PAD PRO V4307-40311 PRO V4207-40311



PAD PRO V4307-40285 PRO V4207-40285



LIGHT LAKELAND OAK PAD PRO V4307-40226 PRO V4207-40226



BEIGE CENTURY OAK PAD PRO V4307-40286 PRO V4207-40286



GREY NORWEGIAN OAK PAD PRO V4307-40216 PRO V4207-40216



WARM NORWEGIAN OAK PAD PRO V4307-40284 PRO V4207-40284



SMOKED CABIN OAK PAD PRO V4307-40223 PRO V4207-40223



BRIGHT ARDECHE OAK PAD PRO V4307-40221 PRO V4207-40221



BEIGE NORWEGIAN OAK PAD PRO V43 07-40215 PRO V4207-40215



GREIGE FOREST OAK PAD PRO V4307-40218 PRO V4207-40218



NATURAL NORWEGIAN OAK PAD PRO V4307-40309 PRO V4207-40309



SOFT ARDECHE OAK PAD PRO V4307-40313 PRO V4207-40313



DARK LAKELAND OAK PAD PRO V4307-40228 PRO V4207-40228



NATURAL FOREST OAK PAD PRO V4307-40219 PRO V4207-40219



DARK CENTURY OAK PAD PRO V4307-40287 PRO V4207-40287



GOLDEN CABIN OAK PAD PRO V4307-40314 PRO V4207-40314



DARK NORWEGIAN OAK PAD PRO V4307-40217 PRO V4207-40217



LIGHT CABIN OAK PAD PRO V4307-40224 PRO V4207-40224



COLOUR MATCHING ACCESSORIES SEE PAGE 32



NATURAL ARDECHE OAK PAD PRO V4307-40220 PRO V4207-40220



NATURAL CABIN OAK

PAD PRO V4307-40222

PRO V4207-40222






NAMSEN V4207-40221 BRIGHT ARDECHE OAK

## NAMSEN

**PAD PRO** 1251 × 189 × 4 + 1 MM | 4-WAY BEVEL | SMALL PLANKS **PRO** 1251 × 189 × 4 MM | 4-WAY BEVEL | SMALL PLANKS

Namsen is a real pleaser and will fit any room. It's the nature-like designs that sets this range apart. You can almost feel the wood grains and knots, can't you? Namsen offers an impressive number of decors, making it almost impossible not to find your favourite.

Install it easily with the  $\mathsf{Uniclic}^{\circledast}$  click system or consider the even quicker alternative Pad Pro.





VISKAN V4220-40299 GREY SANDSTONE

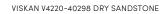
## VISKAN

Viskan floor tiles create a timeless look of sandstone, marble ,limestone or alpstone, whilst feeling both soft and warm under your feet. Viskan tiles are resistant to stains as well as water, making them perfect for spaces like kitchens and hallways.











VISKAN V4220-40296 GREY MARBLE



WHITE ALPSTONE PAD PRO V4320-40169 PRO V4220-40169



BEIGE LIMESTONE PAD PRO V4320-40173 PRO V4220-40173



GREY LIMESTONE PAD PRO V4320-40172 PRO V4220-40172



GREY ALPSTONE PAD PRO V4320-40171 PRO V4220-40171



DARK GREY LIMESTONE PAD PRO V4320-40174 PRO V4220-40174



BLACK ALPSTONE PAD PRO V4320-40170 PRO V4220-40170



DRY SANDSTONE PAD PRO V4320-40298 PRO V4220-40298



GREY SANDSTONE PAD PRO V4320-40299 PRO V4220-40299



WET SANDSTONE PAD PRO V4320-40300 PRO V4220-40300



BRIGHT MARBLE PAD PRO V4320-40295 PRO V4220-40295



GREY MARBLE PAD PRO V4320-40296 PRO V4220-40296



DARK MARBLE PAD PRO V4320-40297 PRO V4220-40297

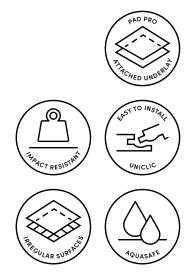


COLOUR MATCHING ACCESSORIES SEE PAGE 32

## VISKAN

**PAD PRO** 610 × 303 × 4 + 1 MM | 4-WAY BEVEL | TILES **PRO** 610 × 303 × 4 MM | 4-WAY BEVEL | TILES

The Viskan range is designed for stone lovers. The Rigid Vinyl tiles look like the real deal but are less fragile. And with superior impact resistance, dropping things on the floor is a lot less of a worry. Uniclic® allows for you to install Viskan smoothly, even on uneven surfaces. Perfect for renovation jobs. Viskan also comes in an option with the pad pre-attached. This really makes choosing Viskan a no brainer for anyone who appreciates functional design.



## IT ALL STARTS WITH THE FLOOR

IDEAS AND INSPIRATION FROM AN INTERIOR DESIGNER

We sat with Pella Hedeby, Swedish interior designer and stylist, to get tips on what to think about when you decorate your home. Pella has lots of experience in decorating private homes and commercial premises and is passionate about what materials you should choose and everything else about interior design, from flooring to colour combinations.

What are the main things you should think about, when decorating your home?

The bases are everything. If you have well-thought-out material choices that follow a common theme through your home, then you have a great base for the way you furnish. "Less is more" may be a bit of a tired expression, but it's so true. Put lots of thought into what you add. Often it doesn't take much to create that homely feeling. Less "things" make it easier to keep your house tidy and enjoy what you have.

## What are the future trends of colours and colour combinations?

I have a restrained approach to trends. Whether it's colours, materials or things. Sure, I can be inspired by something new, but I always ask myself, "Is it something I could live with over time? Did I like this 10 years ago and will I like it after 10-20 years?"

Having said that we see more colour and playfulness in many places today. Together with a minimalist, strippeddown, toned-down expression. It's important to remember that we are all different. Some people constantly need new impressions and a lot of pulse to get energy. I belong to the group that takes in the smallest shade, filled with a streak of light, a scent and feeling in a texture. So I need to scale back and minimize things to experience balance and harmony.

In my world, materials and textures set the tone and feeling in a room. Then you can work with the smaller details.


Tone-in-tone or mixing your favourites. Like when you put together a bouquet of flowers, layering shapes and colours.

What things about flooring should you think about if you want to give a room extra space?

Lighter shades give you a more airy feeling. It's the same when you add colour to other surfaces. It reflects light and gives you that feeling of space.

Any rules about combining colour on floors and walls? When decorating a new home, or renovating from scratch, my tip is to always start with the floor. You lay a floor so it lasts a long time, slightly more long-lasting than the colour

"CHOOSE A FLOOR THAT LASTS OVER TIME"



of the walls. The floor forms a large part of the interior and the feeling in the room. The sense of style is set with the floor and the choice of skirtings should be in harmony with the architecture. A great way to put it all together is to create a mood board with samples of materials, colours and inspirational images.

Should flooring in different rooms have to match each other, or should I see each room as unique?

I think it's nice to think holistically and let one material be the base everywhere. But different rooms naturally have different functional requirements. So I would say that it's increasingly common to mix different types of floors based on function and focusing on sustainability.

## What's the biggest mistake people make when choosing a new floor?

Many people start with colours and other INTERIOF materials and interior details, leaving the floor as a compromise. I suggest you turn that upside down. The main thing is to choose a floor that lasts over time. It's costly and time consuming to replace a floor, so choose what is the base of your home carefully.

## Any thoughts regarding mixing different types of wood on floors and furniture?

Instead of mixing different types of wood flooring, I'd mix and match different types of wood on floors with other furnishings. For example, it's nice to mix furniture and interior details with a vintage patina that contrast

with the choice of materials. I think natural material choices are always welcome elements that add a genuine feeling to any home. If there is a "rule", it's better that it's a complete, natural contrast than something that melts together – but doesn't really. Here you can balance the feeling that if a floor takes loads of space, you can add something to balance it. Like adding a rug and then furnishing with wooden furniture. Or working with wood in smaller details, a hook strip, a wooden bowl or the frames around, art on the wall...



PELLA HEDEBY INTERIOR DESIGNER



## YOUR FLOOR - FINISHED IN STYLE

Choose from our wide range of accessories to give your interior that perfectly finished look. From seamless transitions to stairs or walls, silent underlays to improve your comfort or a skirting that finishes off the room in style. Details make perfection.

#### UNDERLAYS

Make a great floor greater. Underlays increase walking comfort, improve your room's acoustics, avoid creaking noises and support the click system. They can be combined with underfloor heating or cooling too. No need to install a separate underlay when you choose a collection with pad attached.

#### SKIRTINGS

Finish the look with colour matching skirtings, or complete your interior style with one of the many paintable white skirtings.

#### PROFILES

Hide those saw cuts and give your floor room to expand with profiles. Create a smooth transition with the colour matched Incizo<sup>®</sup> profile. Or go for a metal finish.

## ALL YOU NEED TO INSTALL, FINISH AND MAINTAIN YOUR FLOOR

A vinyl floor is more than the planks you walk on. It's a complete home decor solution. That's why Pergo also offers a full line of accessories. Everything you need for trouble-free installation, finishing and maintenance.





#### 1. UNDERLAYS

Enjoy walking on quiet floors without creaks? Choosing the right underlay can improve your living comfort significantly.



#### 2. SKIRTINGS

Give your interior that stylish impression with skirtings that have the same look as the floor. You can also go for the white and paintable skirtings to match the colour of the wall.



#### 3. EXPANSION PROFILES

Floors in connecting rooms melt together thanks to a colour matched expansion profile. Read on about our Incizo® 5-in-1 solution on page 50.



#### 4. ADAPTER & END PROFILES

An elegant way to make a transition when vinyl floors meet other surfaces. Use an end profile between vinyl and windows and an adapter profile between vinyl and lower floor surfaces. Available in our Incizo® 5-in-1 solution.



5. STAIR COVERS Pergo's flooring is an excellent choice for staircases. Stair covers provide an elegant finish

to each step.

## UNDERLAYS

Make a great floor greater. Select an underlay before installing your new vinyl floor. Besides creating a level floor, underlays increase walking comfort, improve your room's acoustics and avoid creaking noises. The walking sound reduction table indicates how much sound is reduced in the room. The impact sound reduction table will tell you how much sound is reduced to the rooms below. What's most important in your home? Regardless of which underlay you choose, you can rest assured you've made a sustainable choice. No need to install a separate underlay when you choose a collection with pad attached.



#### COMFORT UNDERLAY

Sustainable all-round underlay made of recycled PET flakes. Comfort underlay is suitable for any room, has a very good allround sound reduction and is compatible with underfloor heating or cooling. Thickness: 1,15 mm. 15 m<sup>2</sup> / roll.

PGVUDLCOMFORT15

Walking sound reduction	
Impact sound reduction	•••

• 0

•0



#### HEAT UNDERLAY\*

Recommended underlay for rooms with direct sunlight (large windows) and the best choice for underfloor heating. Heat underlay is composed of renewable raw materials, such as plant-based oils and natural occurring fillers, which makes it a truly sustainable choice.\*\* It has a very good sound reduction and it's also compatible with underfloor cooling.

Thickness: 1,55 mm. 10 m<sup>2</sup> / roll. PGVUDLHEAT10

Walking sound reduction Impact sound reduction





TRANSIT UNDERLAY

Ideal underlay for first floors and apartments, offering the best impact sound reduction to neighbouring rooms. Our Transit underlay is a sustainable choice as it's mainly made of recycled PET flakes. It's also compatible with underfloor heating or cooling. Thickness: 1,20 mm. 15 m² / roll.

PGVUDLTRANSIT15

Walking sound reduction Impact sound reduction •••••

\* For commercial use it's mandatory to use the Heat Underlay in combination with Namsen pro and Viskan pro.

\*\* Cradle to Cradle Certified® products are awarded certification based upon their performance across five critical areas of sustainability: Material health, Product Circularity, Clean Air & Climate Protection, Water & Soil Stewardship and Social Fairness.

## SKIRTINGS FOR A PERFECT FINISH

When it comes to laminate flooring, beauty really is in the details. What would the new living room floor be without the skirtings to match?



For full article number, scan or go to pergo.com

#### COULOUR MATCHED SKIRTINGS



COLOUR MATCHED STANDARD SKIRTING 2400 × 12 × 58 mm PGVSK(-)

#### WHITE SKIRTINGS



WHITE SMALL SKIRTING

CLICKABLE

1260 × 12 × 50 mm SFSKCLICKWHITE126

2400 × 12 × 50 mm SFSKCLICKWHITE240



WHITE MEDIUM SKIRTING

CLICKABLE

1260 × 12 × 70 mm SFPSKCLICKWHITE126

2400 × 12 × 70 mm SFPSKCLICKWHITE240



WHITE LARGE SKIRTING

#### CLICKABLE

1260 × 14 × 100 mm SFTSKCLICKWHITE126

2400 × 14 × 100 mm SFTSKCLICKWHITE240

#### PAINTABLE SKIRTINGS

PAINTABLE SCOTIA	PAINTABLE SMALL SKIRTING	PAINTABLE MEDIUM SKIRTING	PAINTABLE LARGE SKIRTING	PAINTABLE COVER SKIRTING
STANDARD	STANDARD	STANDARD		STANDARD
2400 × 17 × 17 mm PGSCOTPAINTA	2400 × 12 × 58 mm PGSKPAINTA	2400 × 14 × 77 mm PGPSKPAINTA	-	2400 × 16 × 129 mm PGISKRCOVER
	CLICKABLE	CLICKABLE	CLICKABLE	
-	1260 × 12 × 50 mm SFSKCLICKPAINT126	1260 × 12 × 70 mm SFPSKCLICKPAINT126	1260 × 14 × 100 mm SFTSKCLICKPAINT126	-
	2400 × 12 × 50 mm SFSKCLICKPAINT240	2400 × 12 × 70 mm SFPSKCLICKPAINT240	2400 × 14 × 100 mm SFTSKCLICKPAINT240	
	WATERPROOF	WATERPROOF		
	2400 × 13 × 58 mm PGHSK58PAINT	2400 × 15 × 80 mm PGHSK80PAINT		

## **5 PERFECT FINISHES IN 1 SINGLE PRODUCT**

Incizo<sup>®</sup>-patented profiles that perfectly match your vinyl floor colour. Simply cut the profile to the shape you need. An all-in-one solution that provides a seamless result.



FULL PROFILE TO BE CUT 2000 × 45 × 8 mm Colour matching with floor. PGVINCP(-) For full article number, go to pergo.com



END PROFILE 2000 × 19 × 8 mm To cover the expansion joint between floor and e.g. wall, window or threshold.



EXPANSION PROFILE 2000 × 38 × 8 mm To cover the expansion joint between two floors of the same height.



ADAPTER PROFILE 2000 × 45 × 8 mm To cover the expansion joint between a higher and a lower floor.



TRANSITION PROFILE 2000 × 38 × 8 mm To cover the expansion joint between floor and e.g. carpet.



INCIZO® ALUMINIUM SUBPROFILE FOR STAIRS 2000 × 33 × 17 mm

For full article number, go to pergo.com



For more information about Incizo<sup>®</sup> profile please visit our webpage.



THE INCIZO® SUBPROFILE Is required for stair application and has to be ordered separately. Not compatible with Namsen and Viskan. NEVINCPBASE1



## METAL PROFILES

Slim and elegant profiles in wear and scratch resistant aluminium to finish of expansion gaps or staircases.

#### AVAILABLE IN 5 COLOURS:





ADAPTER PROFILE 2000 × 38 × 7 mm To cover the expansion gap between a higher and a lower floor. Surface: aluminium.

NEVADPSILV | NEVADPCOFF | NEVADPCLAY NEVADPCHAM | NEVADPBLACK



EXPANSION PROFILE 2000 × 34 × 7 mm To cover the expansion gap between two floors of the same height. Surface: aluminium.

NEVEXPSILV | NEVEXPCOFF | NEVEXPCLAY NEVEXPCHAM | NEVEXPBLACK



END PROFILE 2000 × 24 × 7 mm To cover the expansion gap between floor and e.g. wall, window or threshold. Surface: aluminium.

NEVENPSILV | NEVENPCOFF | NEVENPSCLAY NEVENPCHAM | NEVENPBLACK



MULTIFUNCTIONAL PROFILE SILVER 1860 × 47 × 16 mm The Pergo multifunctional profile can level height differences for a smooth transition on to any other type of floor. Suitable for height differences of 0 – 12,3 mm. Surface: aluminium.

PGPRSILV

## NEW: MATCHED RIGID STAIR COVER

Give your staircase a fresh look with easy-to-install stair covers. These durable yet elegant stair covers are made from floor planks, which guarantees a 100% seamless matching fit with your floor. Only available for Namsen, Glomma and Vorma\* floors.

#### QUICK AND EASY INSTALLATION

A really fast way to install with Multiglue.

#### COLOUR MATCHED FINISH

Use the same stair cover as your floor to give your home that seamless look.

SCRATCH AND WEAR RESISTANT A stair that will keep its good look years and years to come.



COLOUR MATCHED RISERS INSTALLATION Gives your stair a seemless look from top to bottom.



PAINTED RISERS INSTALLATION Install just the treads and paint the rest in the same colour as the wall.



VINYL STAIR COVER - BULLNOSE Durable vinyl tread cover with a bullnose stair nosing to cleanly finish your stairs. Since stair covers are made of your floor's material, the colour matches 100%.

PGVSTRBMP(-) 1474 x 136 x 54 mm (for Glomma) PGVSTRBSP(-) 1231 x 113 x 54 mm (for Namsen and Vorma) For full article number, go to pergo.com

\*To install the stair covers in combination with a Vorma floor, you will need Namsen planks with the equivalent decor, to complete your stair solution. For full description, advice the stair cover installation instructions on pergo.com. Only available for wood decors, not stone decors.



## GIVE THE FLOOR AND STAIRS THAT SEAMLESS LOOK



## WATER RESISTANT MADE EASY

Installing a water resistant floor is really easy. Follow the steps below and get your vinyl floors ready for splashes, damp and the kids indoor water games.

Only suitable for Rigid vinyl.

TWO STEPS TO GIVE YOUR FLOOR A WATERTIGHT FINISH.

1. FOAMSTRIP 15 m × 8 mm × 5 mm An elastic filler for gaps around the floor perimeter. NEVRFOAMSTRIP15

 AQUA SEALANT
 ml
 Transparent silicone to combine with the Foamstrip for a watertight finish of your floor. One tube for 15 m.

PGKITTRANSP

## A TOTAL FLOOR SOLUTION

Pergo vinyl flooring is well known for being easy to install. Naturally, we have all the accessories you need to do the job with ease and to keep your floor in perfect condition.



#### 1

#### MULTIGLUE

290 ml This multifunctional glue is your trusted companion while installing all Pergo accessories, whether it's skirtings or profiles - this glue is the perfect match. One tube glues 15 running metres of skirtings. PGGLUE290

#### 2

COLOURED SEALANT 310 ml Acrylic-based paste for a beautiful finish between skirtings and walls. Available in 14 different colours. One tube for 15 running metres. PGKIT(-)B

For full article number, go to pergo.com

#### 3

0983

12

AQUA SEALANT 310 ml Transparant silicone to use on top of the Foamstrip for a watertight finish of your floor. This is necessary to take advantage of our water resistance warranty. One tube for 15 running metres. PGKITTRANSP

#### 4

VINYL INSTALLATION TOOL This tool can be used in two ways: it helps you to precisely cut your vinyl floor with the Vinyl knife, while it protects your hand, and it allows you to easily install your floor in hard-to reach places thanks to the lever function. PGVTOOL

#### 5

PIPE COVERS 2 pc / pack These stainless steel covers finish your pipes and heating elements neatly.

Inner diameter: 18 mm. Outer diameter: 54 mm. PGPCINOX18

Inner diameter: 22 mm. Outer diameter: 54 mm. PGPCINOX22

#### 6

INSTALLATION SET Installation set that contains a tapping block, a metal crowbar and 20 spacers to quickly install your floor without damaging it. PGTOOLA

#### 7

#### VINYL KNIFE

Sturdy and professional utility knife ideal for cutting curves and shapes out of your vinyl floor. It contains 5 ultra-sharp and curved blades. For an optimal result, you can combine it with the Vinyl installation tool.

#### PGVKNIFEB

REFILL SET FOR VINYL KNIFE This refill pack contains 40 blades for the Vinyl knife. They are packaged in a solid and safe metal box.

NEVKNIFEREFILL40

#### 8

#### FLOOR CLEANER 11

This product thoroughly cleanses your floor, protects the surface and helps preserve its original appearance. It's biodegradable which makes it a truly sustainable choice. Floor cleaner has been specifically developed for Pergo floors.

PGCLEANECO1000

#### 9

#### SPOT CLEANER

250 ml

This product removes even the most persistent stains, such as those from permanent markers, paint, red wine, kitchen spills and more. Spot cleaner has been specifically developed for Pergo floors.

PGSPOTCLEAN

#### 10

#### REPAIR KIT A quick and easy way to repair damaged planks in colours that match your Pergo floor. Contains 1 melting knife, 1 comb and 7 wax blocks. For more information on how to mix colours visit pergo.com.

PGREPAIR

#### 11

CLEANING MOP Microfibre mop washable up to 60 °C. Compatible with the Pergo Cleaning kit.

PGSPRAYMOP

#### 12

CLEANING KIT

Pergo Cleaning Kit includes everything you need for simple, effective and gentle cleansing of your Pergo floor. The kit includes: Floor mop including a refillable water tank, a reusable and washable microfibre mop and a bottle of Floor Cleaner 1L. PGSPRAYKIT

## FIND THE RIGHT FLOOR FOR YOUR PROJECT

Choosing the right floor is often the hardest part of refreshing your interior. Here are some tips to get you started and help guide you towards the perfect floor.

#### PREPARE FOR WEAR

Our durable, hard-wearing floors stay beautiful for longer. They are the ideal choice for a busy hallway or kitchen.

#### LET'S TALK ABOUT WATER

A water resistant floor is nice to have in a living room. But in the kitchen, it's a must. Our water resistant floors are also stain resistant.

#### SIZE MATTERS

Large boards boost the feeling of space in a large room, so if your home allows for it, go big.

#### THE FINISHING TOUCH

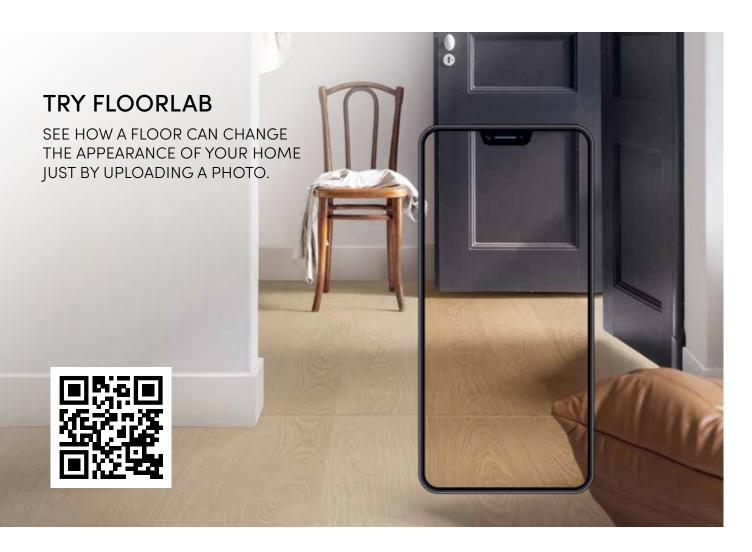
Accessories have a big impact on the look of your room. Choosing a matching skirting makes your room feel complete and lends a solid impression.

#### USE FLOORLAB

Want more from your floor? Use the FloorLab app. Take a photo of your home and get a sneak peek of which one of our floors is the perfect match for your room. Getting the perfect fit just got simple.

#### VISIT A PERGO SUPPLIER

To see and feel the floors in real life, please go to our website to find your nearest local Pergo supplier.



# INSTAL ATION MADE EASY

WATCH STEP-BY-STEP VIDEOS ON PERGO.COM TO GUIDE YOU THROUGH THE WHOLE INSTALLATION PROCESS








PEPGO

40











Product images may differ from actual product. The availability of products, or the products themselves, may change at any time without notice. With reservation for errors. Contents © 2023 by Unilln bv – division flooring. All Rights Reserved. The contents of this brochure may not be reproduced in whole or in part without prior written permission from the publisher. For consumer questions and retailers visit pergo.com.

Pergo is a quality product produced by UNILIN BV, division flooring, Ooigemstraat 3, 8710 Wielsbeke, Belgium

